
## **JOIN THE MOVEMENT** CHURCH & DIVISON - 26 SOUTH DIVISION ST, NEW ROCHELLE, NY









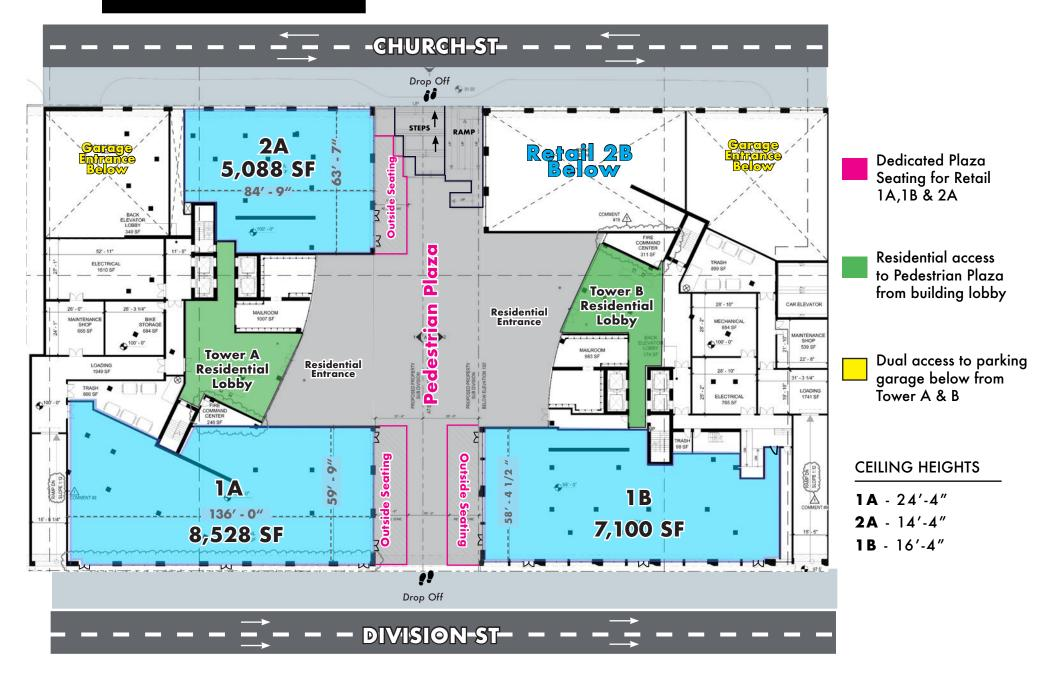
25,670 SF Total Retail

730 Luxury Residential Units w/ Public Pedestrian Plaza & Retail 5 Minute Walk (1/3 Mi.) To New Rochelle Transit Center Abundant Municipal Parking

## FLOORPLAN

#### FIRST FLOOR- RETAIL SPACES & PLAZA ON GRADE W/ DIVISON ST

\*SEE PAGE 5 FOR RETAIL ACCESS DETAILS

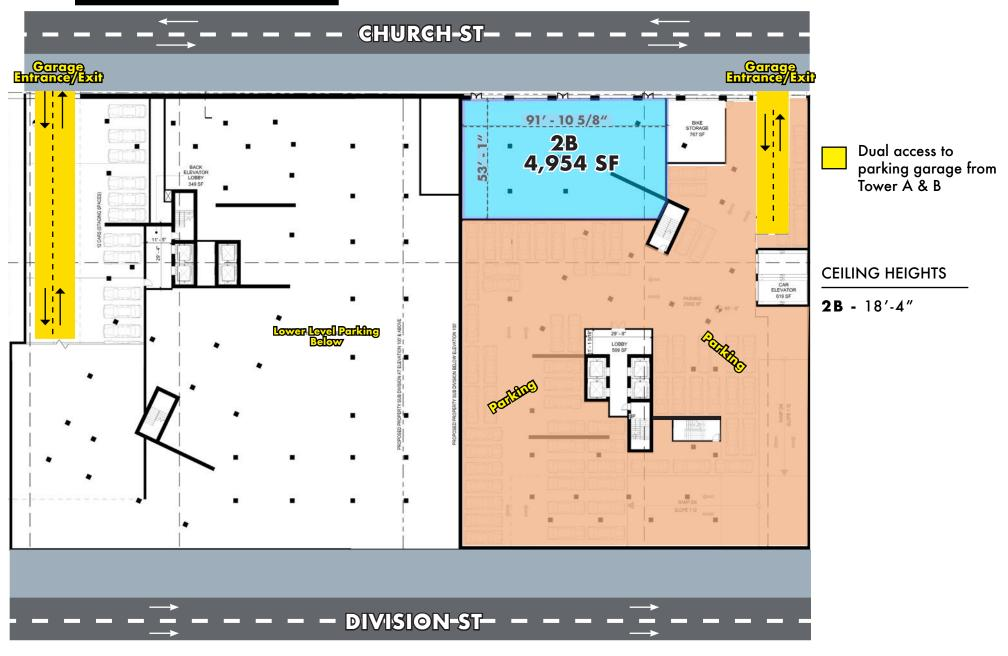


**Expected Delivery:** Tower A/Plaza - Q4 2020 Tower B - Q2 2022

## FLOORPLAN

#### LOWER LEVEL- RETAIL SPACE ON GRADE W/ CHURCH ST

\*SEE PAGE 5 FOR RETAIL ACCESS DETAILS



**Expected Delivery:** Tower A/Plaza – Q4 2020 Tower B – Q2 2022

### **RETAIL ACCESS**



#### **Retail Access:**

- 1A Accessible from Division St. & Plaza
- 2A Accessible from Plaza
- 2B Accessible from Church St.
- 1B Accessible from Division St. & Plaza \*not shown





#### WESTCHESTER COUNTY

981,183

354,075

144,603

80,560

**NEW ROCHELLE** 

Number of HH

120,687

Population

Number of HH

Mean HH Income

Population

28,882

Mean HH Income

CHURCH & DIVISION 26 SOUTH DIVISON ST	1 mi	3 mi	5 mi	10 mi
	45,750	168,015	553,629	2,684,774
	16,707	61,686	208,588	
AVG. HOUSEHOLD INCOME	\$80,792	\$119,780	\$100,699	
ANNUAL HH EXPENDITURE	\$1.01 B	\$4.49 B	\$14.7 B	
ANNUAL HOUSEHOLD	\$463 M	\$2.24 B	\$6.68 B	



WESTCHESTER COUNTY IS THE 7th WEALTHIEST COUNTY IN THE U.S AND THE SECOND WEALTHIEST COUNTY IN NEW YORK STATE.

THE AVERAGE HOME PRICE IN NEW **ROCHELLE IS \$678,500** 

## COMMUNITY



New Rochelle's downtown master plan includes new residential units, hotels and office spaces actively in various stages of design and construction.



Bike Share Program





Visionary Development & Green Initiatives








Home To 3 Higher Education Institutions

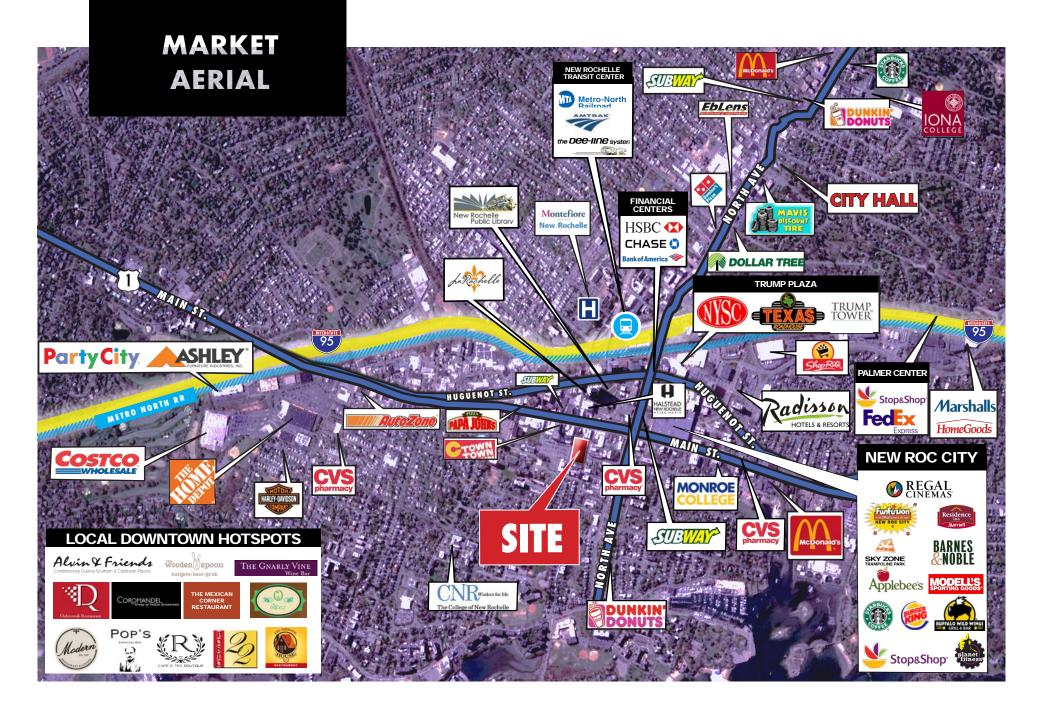
Entertainment & Recreation Destination



By 2021, New Rochelle Will Be Home To The Closest Rail Station To NYC Providing Direct MTA Service To Manhattan's East And West Sides.

New Rochelle Train Station Is Amtrak's Prime Hub In Westchester. Direct MTA Access To Penn Station Is Coming In 2021 Local & Regional Bus Terminal, Taxi & Airport Limousine Services Are Available At The Transit Center In Addition To Abundant Municipal Parking





Driving Distance to 195

Walking Distance to NR Transit Center

5 Min

Walk Score





# **RM FRIEDLAND**

#### COMMERCIAL REAL ESTATE SERVICES

**Beth White** 914.968.8500 x325 bwhite@rmfriedland.com Katelin Van Voorhis 914.968.8500 x313 kvanvoorhis@rmfriedland.com



The RXR operating platform manages 73 commercial real estate properties and investments with an aggregate gross asset value of approximately \$17.9 billion, comprising approximately 23.4 million square feet of commercial operating properties and control of development rights for approximately 6,300 multi-family and for sale units in the New York Metropolitan area.