

AVAILABLE

Size: ±1,338 - 8,716 SF

Rent: \$5.50 - \$6.50 PSF/Mo., NNN (±\$1.00 PSF/Mo.)

Parking: Ample on-site parking for visitors

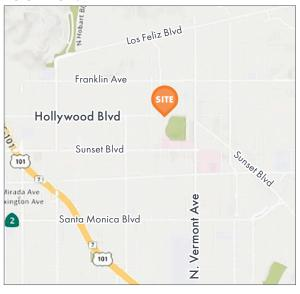
Delivery: Q4 2021

HIGHLIGHTS

- Click here to view property video
- Prime Los Feliz location across from Kaiser Permanente's administrative offices
- 1/2 mile from Kaiser Permanente, Children's Hospital Los Angeles and Metro's Sunset/Vermont Station
- ±15,000 medical jobs between Kaiser Permanente and Children's Hospital Los Angeles
- Below 96 new luxury apartments
- Close proximity to Barnsdall Art Park and Hollyhock House, receiving 45,000 annual visitors
- 5 minute drive from the ±750,000 SF Netflix offices at Sunset and the 101 freeway
- 51,000 cars per day at Hollywood and Vermont
- 198,334 population within a 2-mile radius
- Located in a Federal Qualified Opportunity Zone.
 Click here for program details.



LOCATION



NEIGHBORING TENANTS

























^{*}Prospective tenants are hereby advised that all uses are subject to City approval

Site Plan

Suite	Size (±SF)	Power* (AMPS)	Rent (PSF/Mo., NNN)
R1	1,338	400	\$6.50
R2	1,821	400	\$6.25
R3	1,572	400	\$6.00
R4	2,204	400	\$5.75
R5	1,781	200	\$5.50

N. Edgemont Street

* 120/208 V

-

Hollywood Boulevard -R2 RESTAURANT **R3** R5 RETAIL FITNESS **R4** RESTAURANT RESTAURANT LORRY R1 **RESTAURANT** RESTUAR NT VENT SHAFT COMMERCIAL CORRIDOR MECHANICAL 33 COMMERCIAL SPACES (ON-GRADE & SUBTERRANEAN) **PARKING** RESIDENTIAL TRASFIRM TRANSFORMER RM LOADING DISCONNECT RM AREA FITNESS RM ELECTRICAL RM COMMERCIAL TRASH RM POOL EQUIP RM COMMERCIAL BIKE RM 0 0 0 NORTH

Trade Area




















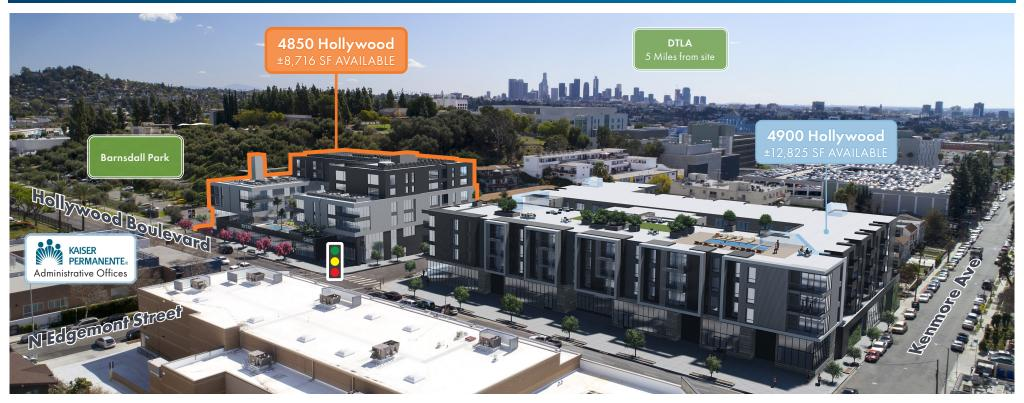


- 1. Lucifer's Pizza
- 2. Jeni's Splendid Ice Creams
- 3. Alcove Cafe / Big Bar
- 4. House of Pies
- **5.** Fred 62
- 6. Tacos Tu Madre
- 7. The Punchbowl
- 8. The Dresden
- 9. Il Capriccio
- 10. Bank of America
- 11. Starbucks
- 12. US Bank
- 13. Ye Rustic Inn
- **14.** Home
- 15. H Coffee House
- 16. Umami Burger
- 17. Chase Bank
- 18. Wells Fargo
- 19. HomeState
- 20. Butter Cake Shoppe
- 21. Good Luck Bar
- 22. Vista Theater •
- **23.** Tiki-Ti





4850 HOLLYWOOD BOULEVARD, LOS ANGELES, CA 90027





Commercial Spaces for Lease

4850 HOLLYWOOD BOULEVARD, LOS ANGELES, CA 90027

1/2 MILE

1 MILE

2 MILES

Demographics



9,047

29,066

85,748

HOUSEHOLDS

POPULATION 19,095 64,775 198,334



BUSINESSES 1,545 3,391 7,811



EMPLOYEES 17,902 29,597 73,482

AVG. INCOME \$61,208 \$73,292 \$82,591

	1 (0) (1)	2.444	0.441
DODUL ATION	1/2 Mile	1 Mile	2 Miles
POPULATION			
2018 Estimated Population	19,095	64,775	198,334
2023 Projected Population	19,415	65,519	200,429
2010 Census Population	18,41 <i>7</i>	61,538	184,667
2000 Census Population	20,822	6 <i>7,7</i> 42	200,31 <i>7</i>
Projected Annual Growth 2018 to 2023	0.3%	0.2%	0.2%
Historical Annual Growth 2000 to 2018	-0.5%	-0.2%	-0.1%
2018 Median Age	3 <i>7</i> .9	3 <i>7</i> .9	36.4
HOUSEHOLDS			
2018 Estimated Households	9,047	29,066	8 <i>5,7</i> 48
2023 Projected Households	9,336	29,952	88,526
2010 Census Households	8,488	26,839	<i>77</i> ,507
2000 Census Households	8,806	2 <i>7</i> ,098	78,494
Projected Annual Growth 2018 to 2023	0.6%	0.6%	0.6%
Historical Annual Growth 2000 to 2018	0.2%	0.4%	0.5%
RACE & ETHNICITY (2018 Estimates)			
White	64.9%	57.6%	52.4%
Black or African American	4.0%	4.2%	4.2%
Asian or Pacific Islander	14.0%	16.1%	16.5%
American Indian or Native Alaskan	0.5%	0.6%	0.7%
Other Races	16.6%	21.5%	26.3%
Hispanic	28.2%	35.2%	43.9%

7.5	1/2 Mile	1 Mile	2 Miles
INCOME (2018 Estimates)			
Average Household Income	\$61,208	\$73,292	\$82,591
Median Household Income	\$46,145	\$52,707	\$60,014
Per Capita Income	\$29,93 <i>7</i>	\$33,328	\$36,01 <i>7</i>
EDUCATION (2018 Estimates)			
Elementary (Grade Level 0 to 8)	8.6%	10.2%	11.5%
Some High School (Grade Level 9 to 11)	5.4%	6.4%	7.5%
High School Graduate	18.0%	18.3%	1 <i>7</i> .9%
Some College	18.0%	16.9%	16.3%
Associates Degree Only	6.4%	6.7%	5.9%
Bachelors Degree Only	31.0%	28.6%	28.5%
Graduate Degree	12.6%	12.9%	12.4%
BUSINESS (2018 Estimates)			
Total Businesses	1,545	3,391	<i>7,</i> 811
Total Employees	17,902	29,597	73,482
Employee Population per Business	11.6	8.7	9.4
Residential Population per Business	12.4	19.1	25.4

6