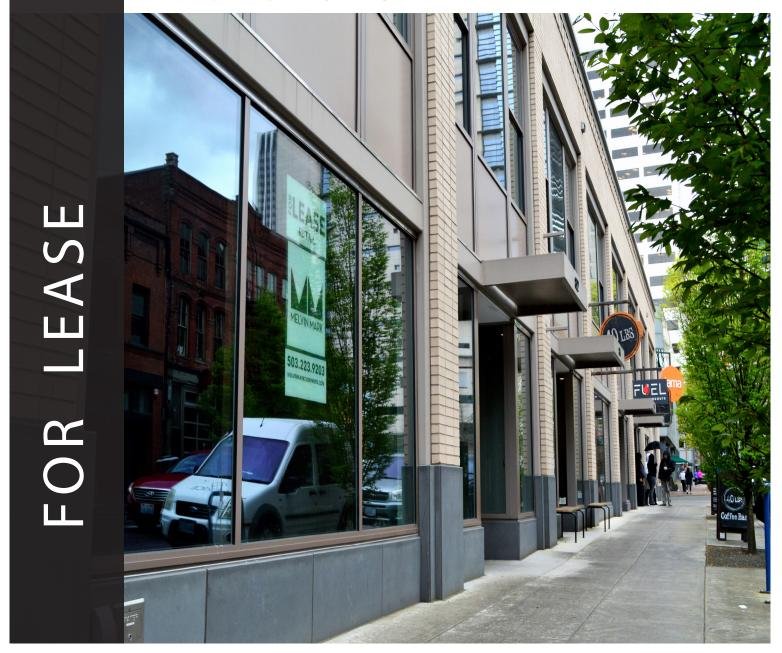


111 Southwest Columbia, Suite #1380 | Portland, Oregon 97201 P: 503.223.9203 | www.melvinmark.com

### 2ND GEN. RESTAURANT



## 2 & TAYLOR

135 SW TAYLOR STREET PORTLAND, OREGON 97204

### **AVAILABLE**

2nd Avenue: 2,513 RSF

### **RATES**

\$32/SF NNN 2nd Generation Restaurant Space

### **BUILDING HIGHLIGHTS**

- Existing hood
- 7.5 ton HVAC distributed
- Shared grease trap
- Shared restrooms
- · All new entry and window systems
- Complete exterior and interior rebranding

### NICOLE ONDER

503.546.4540 nonder@melvinmark.com Licensed in OR

### 2 & TAYLOR

**AVAILABLE** 2nd Avenue: 2,513 RSF

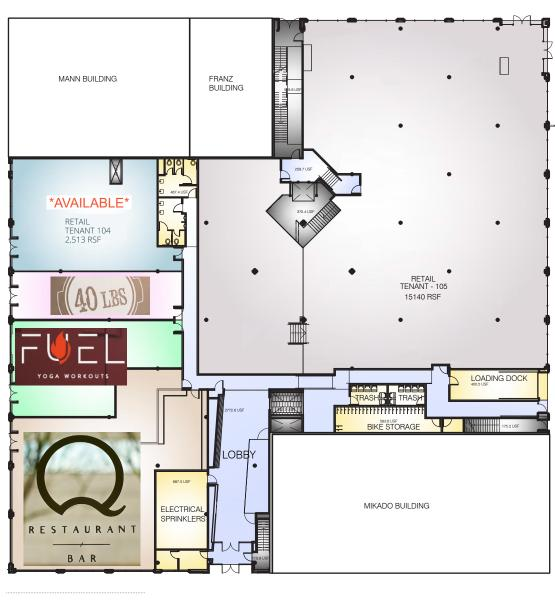
\$32/SF NNN 2nd Generation Restaurant Space

**RATES** 

### **FLOOR PLAN**

FLOOR 1

SW 2nd AVE



Hennebery Eddy Architects

SW TAYLOR ST.

FOR LEASE 2&TAYLOR 135 SW TAYLOR STREET PORTLAND, OREGON 97204 **NICOLE ONDER** 

503.546.4540 nonder@melvinmark.com Licensed in OR



### PORTLAND RESTAURANT LOCATION

135 SW TAYLOR STREET | PORTLAND, OREGON 97204













#### AREA DEMOGRAPHICS

	1 MILE	3 MILES
Population (2015)	32,587	173,823
Population (2020 Projection)	35,407	185,556
Population Growth (2015-2020)	8.65%	6.75%
Population by Occupation (2014): Civilian Employed Civilian Non-Labor Force	17081 (59.02%) 10,192 (35.22%)	99,804 (67.90%) 41,085 (27.95%)
Median Age	36 years	38 years
Median Household Income	\$28,219	\$54,715
Housing Units (2010): 5-19 Units 20+ Units	1,362 (6.35%) 18,450 (85.99%)	12,929 (13.62%) 36,671 (38.64%)
Education Level (2014) Associate Degree Bachelor Degree Advanced Degree	2,692 (9.41%) 7,631 (26.62%) 5,916 (20.64%)	12,638 (8.63%) 44,990 (30.71%) 35,266 (24.07%)
Traffic Counts (2014): SW Yamhill & SW Second Ave. SW Taylor & SW Third Ave.	17,966 22,363	
Pedestrian Counts (June 2018): SW Taylor & SW Second Ave. SW Morrison & SW Fifth Ave.	8,659 15,531	

#### **LOCATION**

- The new NW Natural HQ Building @ 250 Taylor (late 2019)
- The newly opened 16-story, four star Porter Hotel on SW Second & Jefferson
- 12-story AC Marriott
- Planned 20-story hotel south of 250 Taylor

#### **FEATURES**

- Join:
  - 40 LBS Coffee Bar
  - Fuel Yoga Workouts
  - Q Restaurant & Bar
- Exposed ceilings throughout, combined with steel and glass
- Two Green Globes awarded by the Green Building Initiative 2015



95 WALK SCORE "Walker's Paradise"



93 BIKE SCORE "Biker's Paradise"

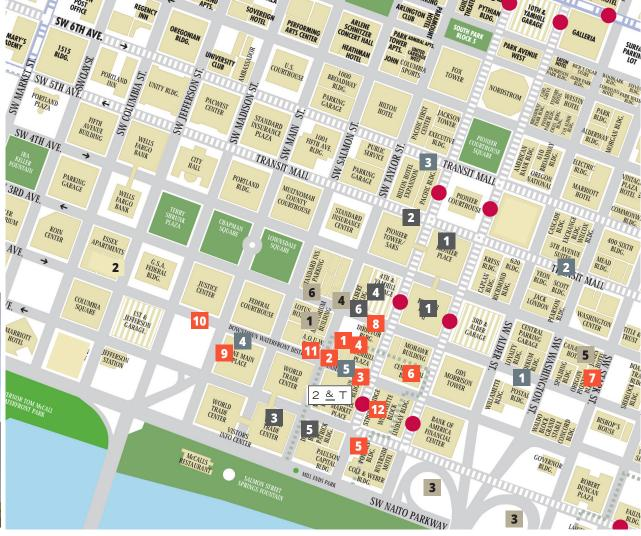


95 TRANSIT SCORE
"Rider's Paradise"



# 2 <u>&</u> TAYLOR





### **RESTAURANTS**

- 1. Luc Lac
- 2. Q Restaurant & Bar
- 3. Great Harvest Bread Co.
- 4. Portland Food Hall
- 5. Paddy's Bar & Grill
- 6. Rock Bottom Brewery
- 7. Huber's
- 8. Chipotle
- 9. Farm House Cafe
- 10. Freshii
- 11. MOD Pizza
- 12. Dragonwell Bistro

### CAFES

- 1. Barista
- 2. Spella Cafe
- 3. Coco Donuts
- 4. Kure Juice Bar
- 5. Starbucks
- 6. 40 LBS Coffee

### **SERVICES**

- 1. Pioneer Place
- 2. Apple Store
- 3. Banner Bank
- 4. Microsoft Store
- 5. US Agencies Credit Union
- 6. The UPS Store

### **NEW DEVELOPMENTS**

- 1. New NW Natural HQ @ 250 Taylor (completion late 2019)
- 2. The Porter Hotel
- 3. James Beard Public Market
- 4. Marriott AC Hotel
- 5. Hi Lo Hotel
- 6. Planned 20-story hotel SW 3rd & Salmon

