## **FOR LEASE**

# Sanders Court

**SWC DUNDEE & SANDERS** 

4109-4195 E. DUNDEE ROAD. NORTHBROOK. IL 60062



## **FEATURES**

#### **FOR LEASE**

- + 50,395 SF Anchor Space (Divisible)
- + Small Shops

#### **BIG DAYTIME POPULATION**

+ Over 150,000 people within 3 miles

#### **AFFLUENT NORTH SHORE**

+ \$175,000 HH Incomes

#### **HIGH TRAFFIC**

- + 38,900 on Dundee Road
- + 13,900 on Sanders Road
- + 52,800 VPD at Intersection

#### **EASY ACCESS**

+ 3 Full movement access points







# EXCLUSIVE AGENTS

### Joe Parrott, CRRP

Senior Vice President +1 312 297 7680 joe.parrott@cbre.com

#### **Sean McCourt**

Vice President +1 312 297 7688 sean.mccourt@cbre.com

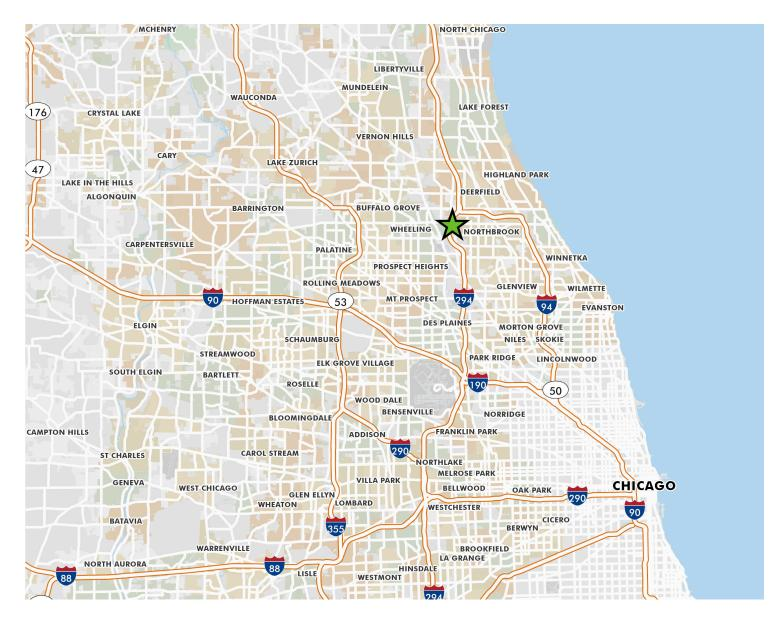


## **FOR LEASE**

# Sanders Court

## **SWC DUNDEE & SANDERS**

4109-4195 E. DUNDEE ROAD, NORTHBROOK, IL 60062





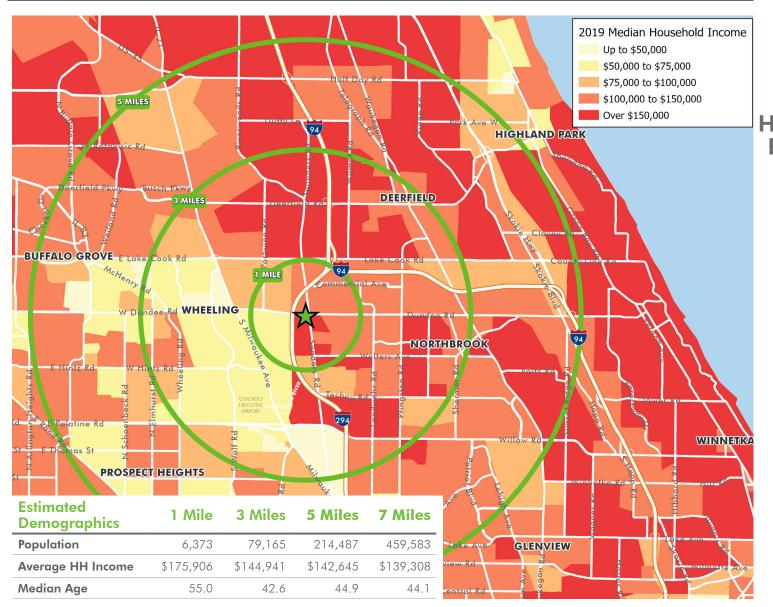
RETAIL



# Sanders Court

**SWC DUNDEE & SANDERS** 

4109-4195 E. DUNDEE ROAD, NORTHBROOK, IL 60062





HOUSEHOLD INCOMES EXCEEDING \$175,000

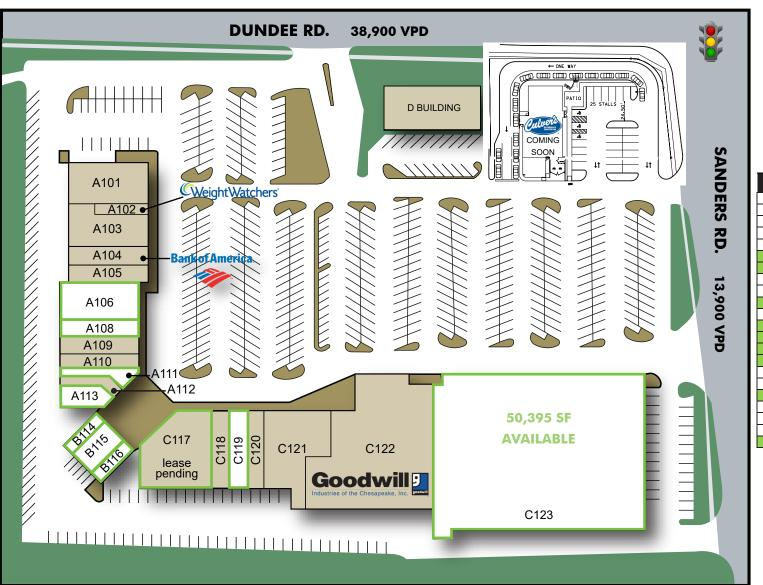


## **FOR LEASE**

# Sanders Court

**SWC DUNDEE & SANDERS** 

4109-4195 F. DUNDEF ROAD, NORTHBROOK, IL. 60062





#### **HIGH TRAFFIC**

+ 52,800 VPD at intersection

| UNIT | TENANT                               | SQ. FT. |
|------|--------------------------------------|---------|
| A101 | Butterfield's Northbroook Restaurant | 5,000   |
| A102 | Weight Watchers                      | 1,400   |
| A103 | Fred Astaire Dance Studio            | 4,465   |
| A104 | Bank of America                      | 2,040   |
| A105 | Sanders Nail Salon                   | 1,960   |
| A106 | Available                            | 4,000   |
| A108 | Available                            | 2,000   |
| A109 | Marisa's Pizza                       | 2,000   |
| A110 | Lisa's Boutique                      | 1,831   |
| A111 | Available                            | 1,184   |
| A112 | May's Cleaners                       | 1,145   |
| A113 | Available                            | 2,225   |
| B114 | Available                            | 1,030   |
| B115 | Available                            | 2,030   |
| B116 | Available                            | 955     |
| C117 | Lease Pending                        | 7,688   |
| C118 | Camela's Hair Studio & Spa           | 2,800   |
| C119 | Available                            | 2,025   |
| C120 | Tong's Hunan-Chinese Restaurant      | 2,000   |
| C121 | USA Vein Clinics                     | 7,700   |
| C122 | Goodwill                             | 6,050   |
| C123 | Available                            | 50,395  |



# CBRE DEMOGRAPHIC BRIEF

#### 4109 DUNDEE RD

| POPULATION                              | 1 Mile      | 3 Miles      | 5 MILES      | 7 Miles       |
|---|-------------|--------------|--------------|---------------|
| 2019 Population - Current Year Estimate | 6,373       | 79,165       | 214,487      | 459,583       |
| 2024 Population - Five Year Projection  | 6,347       | 80,462       | 214,863      | 459,377       |
| 2010 Population - Census                | 6,524       | 77,498       | 213,267      | 458,552       |
| 2000 Population - Census                | 7,094       | 77,201       | 214,087      | 457,319       |
| 2010-2019 Annual Population Growth Rate | -0.25%      | 0.23%        | 0.06%        | 0.02%         |
| 2019-2024 Annual Population Growth Rate | -0.08%      | 0.33%        | 0.04%        | -0.01%        |
| HAD— HOUSEHOLDS —                       |             |              |              |               |
| 2019 Households - Current Year Estimate | 2.471       | 29.608       | 82.864       | 177,010       |
| 2024 Households - Five Year Projection  | 2,464       | 30,017       | 83,053       | 177,077       |
| 2010 Households - Census                | 2,504       | 28,830       | 81,628       | 175,457       |
| 2000 Households - Census                | 2,545       | 27,964       | 78,969       | 171,029       |
|   |             |              |              |               |
| 2010-2019 Annual Household Growth Rate  | -0.14%      | 0.29%        | 0.16%        | 0.10%         |
| 2019-2024 Annual Household Growth Rate  | -0.06%      | 0.27%        | 0.05%        | 0.01%         |
| 2019 Average Household Size             | 2.56        | 2.65         | 2.56         | 2.57          |
| HOUSEHOLD INCOME -                      |             |              |              |               |
| 2019 Average Household Income           | \$175,906   | \$144,941    | \$142,645    | \$139,308     |
| 2024 Average Household Income           | \$190,673   | \$157,608    | \$156,263    | \$152,933     |
| 2019 Median Household Income            | \$125,872   | \$97,040     | \$97,544     | \$94,724      |
| 2024 Median Household Income            | \$137,569   | \$105,003    | \$106,212    | \$103,991     |
| 2019 Per Capita Income                  | \$71,270    | \$54,618     | \$55,348     | \$53,706      |
| 2024 Per Capita Income                  | \$77,512    | \$59,283     | \$60,656     | \$58,999      |
| A HOUSING UNITS                         |             |              |              |               |
| 2019 Housing Units                      | 2,623       | 31,463       | 87,940       | 188,806       |
| 2019 Vacant Housing Units               | 152 5.8%    | 1,855 5.9%   | 5,076 5.8%   | 11,796 6.2%   |
| 2019 Occupied Housing Units             | 2,471 94.2% | 29,608 94.1% | 82,864 94.2% | 177,010 93.8% |
| 2019 Owner Occupied Housing Units       | 2,247 85.7% | 21,192 67.4% | 63,332 72.0% | 132,516 70.2% |
| 2019 Renter Occupied Housing Units      | 224 8.5%    | 8,416 26.7%  | 19,532 22.2% | 44,494 23.6%  |
| EDUCATION —                             |             |              |              |               |
| 2019 Population 25 and Over             | 4,905       | 55,363       | 154,633      | 328,935       |
| HS and Associates Degrees               | 1,473 30.0% | 19,365 35.0% | 54,859 35.5% | 118,686 36.1% |
| Bachelor's Degree or Higher             | 3,249 66.2% | 31,545 57.0% | 90,320 58.4% | 189,644 57.7% |
|   | -,          | ,            | ,            | ,             |
| PLACE OF WORK                           |             |              |              |               |
| 2019 Businesses                         | 232         | 4,305        | 10,549       | 19,390        |
| 2019 Employees                          | 2,985       | 102,376      | 226,986      | 337,756       |
| • •                                     | ,           | ,            | ,            | •             |



© 2019 CBRE, Inc. This information has been obtained from sources believed reliable. We have not verified it and make no guarantee, warranty or representation about it. Any projections, opinions, assumptions or estimates used are for example only and do not represent the current or tuture performance of the property. You and your advisors should conduct a careful, independent investigation of the property to determine to your satisfaction the suitability of the property for your needs. Photos herein are the property of their respective owners and use of these images without the express written consent of the owner is prohibited. CBRE and the CBRE logo are service marks of CBRE, Inc. and/or its affiliated or related companies in the United States and other countries. All other marks displayed on this document are the property of their respective owners.

