150,000 – 250,000 SQ FT BUILD-TO-SUIT INDUSTRIAL/LOGISTICS OPPORTUNITY AVAILABLE TO LET JUNCTION 3 M42 (5 MILES)

B98 9EY REDDITCHGATEWAY.COM

## REDDITCH Gateway













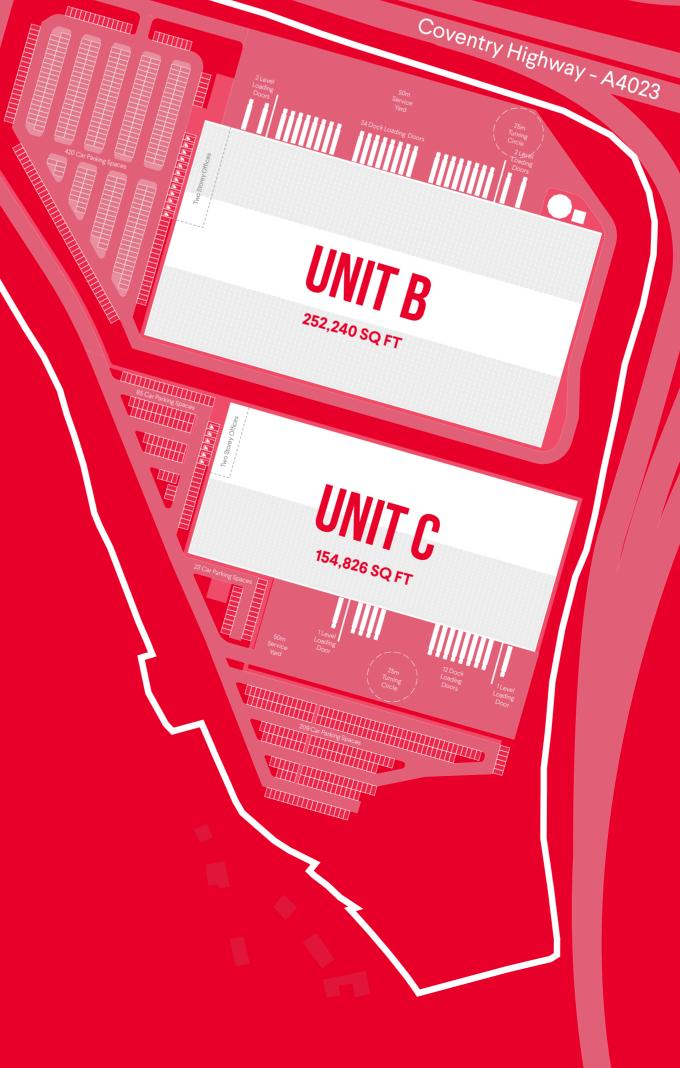
# 150,000 — 250,000 SQ FT BUILD-TO-SUIT OPPORTUNITIES

Birmingham Road - 4435

UNIT B	SQ FT	SQ M
WAREHOUSE	239,324	22,234
OFFICE	12,916	1,200
TOTAL	252,240	23,434
24 DOCK LEVEL DOORS	18M CLEAR HEIGHT	50M SECURE YARD
4 LEVEL ACCESS DOORS	C EPC RATING C	420 CAR PARKING SPACES

UNDER OFFER

UNIT C	SQ FT	SQ M
WAREHOUSE	145,398	13,508
OFFICE	9,428	876
TOTAL	154,826	14,384
12 DOCK LEVEL DOORS	18M CLEAR HEIGHT	50M SECURE YARD
	317 CAR PARKING	



Working age population of 53,100

Skill levels in Redditch are also rising as a result of the North Worcestershire Employment and Skills Board (ESB).

N N

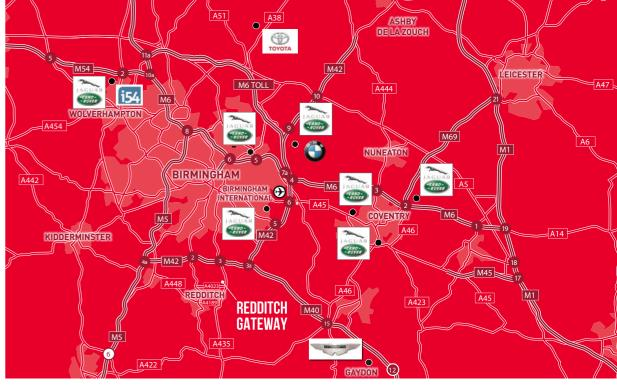
Skilled workforce - 42% employed in transport, stora and manufacturing

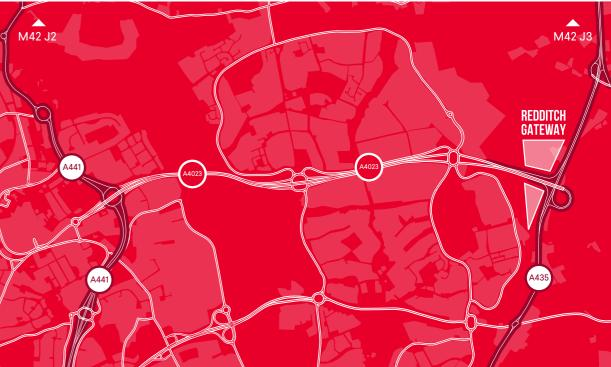
The Redditch Gateway development is an exciting opportunity to build on the town's wealth of engineering and manufacturing expertise. The new development aims to promote and enhance supply chain links and to further develop the skills of the local labour market.



Hourly pay approx. 18% lower than the West Midlands and UK average. Redditch £11.80, West Midlands £13.24, UK Average £14.35







#### LOCATION

Redditch's location and accessibility is second to none. It is located within close proximity to three major motorways with Junction 3 of the M42 some 4 miles distant giving access to the M40 at Junction 3A M42 (umberslade interchange) and the M5 at Junction 4A (Catshill Interchange).

Redditch's internal road system is the result of major investment in the 1960s and 1970s, resulting in smooth movement of goods and vehicles.

#### **TRAVEL DISTANCES**

JUNCTION 3 M42	5 MILES
JUNCTION 2 M42	6 MILES
JUNCTION 3A M42/M40	8 MILES
JUNCTION 4A M5	11 MILES
BIRMINGHAM	16 MILES
<b>BIRMINGHAM AIRPORT</b>	18 MILES
M5 J16	26 MILES
EAST MIDLANDS AIRPORT	52 MILES
HEATHROW	102 MILES
CENTRAL LONDON	114 MILES



**CAMERON MITCHELL** cameron.mitchell@burbagerealty.com

#### **TOM KIMBELL** tom.kimbell@burbagerealty.com



**SIMON NORTON** simon.norton@colliers.com

**SAM ROBINSON** sam.robinson@colliers.com





Worcestershire Local Enterprise Partnership

### **REDDITCHGATEWAY.COM**

September 2019 These particulars are believed to be correct at the date of publication, but their accuracy is in no way guaranteed, neither do they form part of any contract. All areas are approximate. designed & produced by CORMACK - cormackadvertising.com

Savills Birmingham savills savills.co.uk 0121 634 8400

**CHARLES SPICER** caspicer@savills.com

**RANJIT GILL** rsgill@savills.com

> Greater Birmingham & Solihull se Partnership

